ESTIMATION TYPE: RAPID ESTIMATE PRO



YOUR CONSTRUCTION ESTIMATE PROFILE REPORT

PROJECT ADDRESS

55 Red Street

DATE CREATED

16 Jan 2025



RAPID PRO ESTIMATE COST INCLUSIONS

PRELIMINARIES & SITE COSTINGS

STRUCTURAL COSTINGS

FINISHING COSTINGS

OVERHEADS

BUILDERS FEES

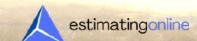
VARIATIONS

WHATS IN THIS REPORT?

Rapid PRO Estimate is based on historical data that evaluates Site conditions, Build complexity, Budget & selection of Builder to produce a construction estimation price guide.

Each question we ask will define your construction price based on your answers. The historical data we use is based on over 10 years of estimating experience.

Built by Estimators.



RAPID ESTIMATE PRO RESULTS

BASE ESTIMATED CONSTRUCTION PRICE

\$305,971.97 - \$345,032.23

PRELIMINARIES & SITE COSTINGS STRUCTURAL COSTINGS FINISHING COSTINGS OVERHEADS

VARIATIONS

\$195,420.00 - \$211,680.00

BUILDERS FEES

\$150,417.59 - \$167,013.67

TOTAL ESTIMATED CONSTRUCTION COST

AMOUNT EXCLUDING GST \$651,809.57 - \$723,725.89

GOODS & SERVICES TAX \$65,180.96 - \$72,372.59

AMOUNT INCLUDING GST \$716,990.52 - \$796,098.48

IMPORTANT INFORMATION

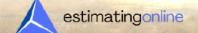
This Estimating Online estimate is not personal advice or a recommendation. It contains general information only and does not take into account your personal needs and financial circumstances. It is for personal use only. While Estimating Online has endeavoured to ensure that the information in this report is accurate as at the date this report was created, the information may change and Estimating Online takes no responsibility for any error or omission relating to this information.

All variation pricing excludes builders fees and GST

DATE CREATED

16 Jan 2025

PROJECT ADDRESS 55 Red Street



ESTIMATING ANSWERS

BUILDER: ESTIMATING ONLINE

CONTACT NAME: RICK HUGHES

CONTACT NUMBER: 0434342316

ESTIMATING ANSWERS

STATE: VIC

COMPLEXITY: MEDIUM

FIXTURES & FITTINGS BUDGET: LOW

TYPE OF BUILDER: CUSTOM BUILDER

LOCATION: WITHIN 10KM OF MAJOR CITY

MAIN ROAD: NOT LOCATED ON A MAIN ROAD

COASTAL LOCATION: NOT LOCATED WITHIN 1KM OF BREAKING SURF

BUILDING AREA: 154M²

DEMOLITION: NO DEMOLITION

FLAT SITE: YES

BUILDING MATERIAL: CUSTOM MATERIAL

HOUSE TYPE: SINGLE STOREY

NUMBER OF BEDROOMS: 4



BASE INCLUSIONS

Flat Site Conditions

Minimum Hard Digging Allowance

Industry Standard Footings

Industry Standard Concrete Slab

Minimum Standard Stormwater disposal

Upper-Level Timber Framed Slab *

Internal and External Framing

Lightweight Painted Ext Walls

Double Glazed Windows

Scaffold *

Internal Timber Framed Staircase *

Metal Roof Cover

Roof Plumbing

Gyprock Walls and Ceilings

Electrician, Plumber, Carpentry, Painter

Industry Standard Timber Entry Door

Industry Standard Aluminum Sliding

Doors

Industry Standard Internal Doors

Industry Standard Plumbing Fixtures

Industry Standard Appliances

Industry Standard Cabinets

Industry Standard Architrave and Skirtings

Industry Standard Hot Water Sytem

Industry Standard Plumbing Works

Industry Standard Lighting and Electrical

Industry Standard Timber Flooring to Living Areas

Areas

Industry Standard Automatic Garage Door

Industry Standard Painting

Cleaning

Bedrooms

Power Point

Downlights

Industry Standard Painting

Industry Standard Door and Frames

Industry Standard Shelf and Rail to Robes

Industry Standard Carpet

Industry Standard Architrave and

Skirtings

2 x Wet Rooms

Basin

Toilet

Shower

Light Combination

Power Point

Exhaust Fans

Tapware

Industry Standard Painting

Industry Standard Wall and Floor Tiling

Industry Standard Cabinets

1 x Kitchen

Oven

Sink

Rangehood

Cook top

Industry Standard Lighting and Electrical

Industry Standard Tiled Splashback

Industry Standard Cabinets

Industry Standard Tapware

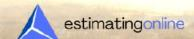
1 x Laundry

Trough

Industry Standard Wall and Floor Tiling

Industry Standard Cabinets

Industry Standard Tapware



VARIATIONS ADDED

EARTHWORKS & CIVIL

1 Sloping Site: up to 60m2

1 Sloping Site: up to 80m2

1 Hard Digging PS \$15000

1 Access Track: 10m

1 Bored Pier up to 1.2m (x8)

1 Screw Piles up to 1.2m (x1)

1 1200L Rainwater Tank

WINDOWS

1 Awning Windows x 1

2 Awning Windows x 3

1 Double Hung Window x 3

1 Louvre Window x 3

EXTERNAL WALL

1 3m (h) Weatherboard Cladding inlieu of Paint Finish up to 5m

2 3m (h) Weatherboard Cladding inlieu of Paint Finish up to 30m

1 3m (h) Feature Solid Timber inlieu of Paint Finish up to 10m

1 3m (h) Feature Solid Timber inlieu of Paint Finish up to 20m

ROOFING & ELEVATIONS

2 Aluminium Pergola up to 20m2

1 Window Hood x 4

1 Stone Cladding up to 10m2

\$54,900 - \$59,450

\$15,920 - \$17,240

\$18,720 - \$20,280

\$14,400 - \$15,600

\$1,440 - \$1,560

\$1,910 - \$2,060

\$500 - \$540

\$2,010 - \$2,170

\$3,730 - \$4,020

\$270 - \$290

\$1,580 - \$1,710

\$820 - \$880

\$1,060 - \$1,140

\$12,150 - \$13,170

\$80 - \$90

\$890 - \$970

\$3,730 - \$4,040

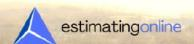
\$7,450 - \$8,070

\$51,360 - \$55,640

\$42,980 - \$46,570

\$5,250 - \$5,680

\$3,130 - \$3,390



VARIATIONS ADDED

KITCHEN

Stone Bench top up to 8m

Overhead Cupboards up to 5m

Pot Drawers x 5

Bin Drawer

Feature Splashback up to 5m

Double Doors Feature Pantry

Microwave

1 Fridge

1 Wine Fridge

1 Draw Warmers

Pendant Lights x 3

Strip Lighting up to 8m

Skylight

LAUNDRY

Stone Bench top up to 3m

Overhead Cupboards up to 5m

Feature Splashback up to 3m

1 Laminated Broom Cupboard

1 Laminated Linen Cupboard

Downlights x 2

Skylight

\$34,550 - \$37,410

\$7,800 - \$8,450

\$2,680 - \$2,900

\$1,140 - \$1,230

\$280 - \$300

\$5,120 - \$5,540

\$3,750 - \$4,060

\$670 - \$730

\$2,230 - \$2,410

\$1,520 - \$1,640

\$2,480 - \$2,690

\$4,560 - \$4,940

\$980 - \$1,070

\$1,340 - \$1,450

\$12,280 - \$13,310

\$2,930 - \$3,170

\$2,680 - \$2,900

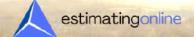
\$3,070 - \$3,330

\$790 - \$860

\$1,270 - \$1,380

\$200 - \$220

\$1,340 - \$1,450



VAH	KIA	CN1	AD	DED

1	Stone	Bench	top	up	to 2m	1
	Storie	Delicii	ιορ	uр	10 21	ı

Shaving Cabinet x 2

Additional Basin

WET ROOM

Upgrade Bath to Freestanding Bath

Power Points x 2

MAIN LIVING AREA

3 Downlights x 6

Power Points x 10

1 Pendant Lights x 3

Internal Wall Lights x 4

Feature Track Lighting Rail

1 Two Way Switching - x 7

1 Lighting Dimmer x 3

1 Add Kitchenette up to 3m

\$9,360 - \$10,160

\$1,950 - \$2,120

\$2,000 - \$2,170

\$2,090 - \$2,260

\$3,140 - \$3,410

\$180 - \$200

\$17,090 - \$18,520

\$1,790 - \$1,940

\$890 - \$960

\$4,560 - \$4,940

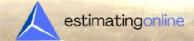
\$1,580 - \$1,710

\$520 - \$560

\$390 - \$430

\$300 - \$330

\$7,060 - \$7,650



GLOSSARY

PRELIMINARIES & SITE COSTINGS

A construction budget that will include all necessary costs prior to the start of construction, Earthworks, Civil works and Drainage costs.

STRUCTURAL COSTINGS

All construction costings that will be require to form the building structure that may including, Demolition, Concrete, Framing, Scaffolding, Windows, Structural Steel, Roofing, Plumber, Electrical, Carpentry, Painting and Walls & Ceilings,

FINISHING COSTINGS

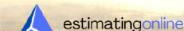
Finishing items include costings such as Doors, Plumbing fixtures, Appliances, Tiling, Cabinets, Floor treatments, Internal Wall Painting and any other items noted but not listed that are finishing requirements.

OVERHEADS

Any builders costs incurred during construction which may include staff, contractors and consultants. Builders contingency is also included.

BUILDERS FEES

Builders fee is the return on investment to build the property.



CONTACT

Get more information.

www.estimatingonline.com.au/help

Email support

go@estimatingonline.com.au

Legal

www.estimatingonline.com.au/termsandconditions

